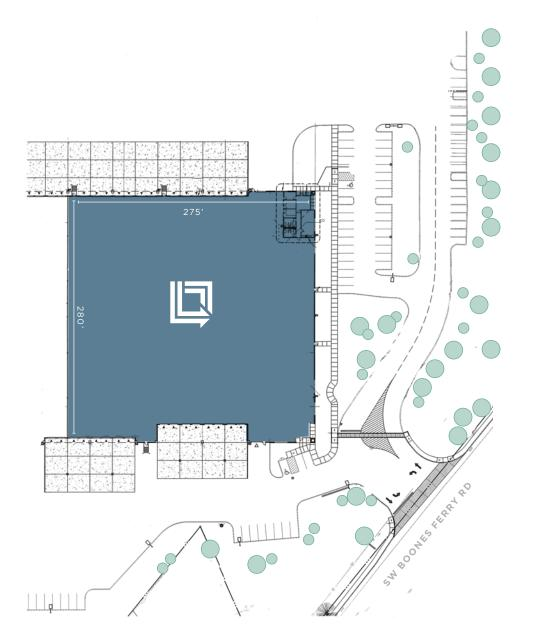


Unique Cross Loaded 77,000 SF End-Cap Unit Now Available

29899 SW BOONES FERRY ROAD, WILSONVILLE, OR



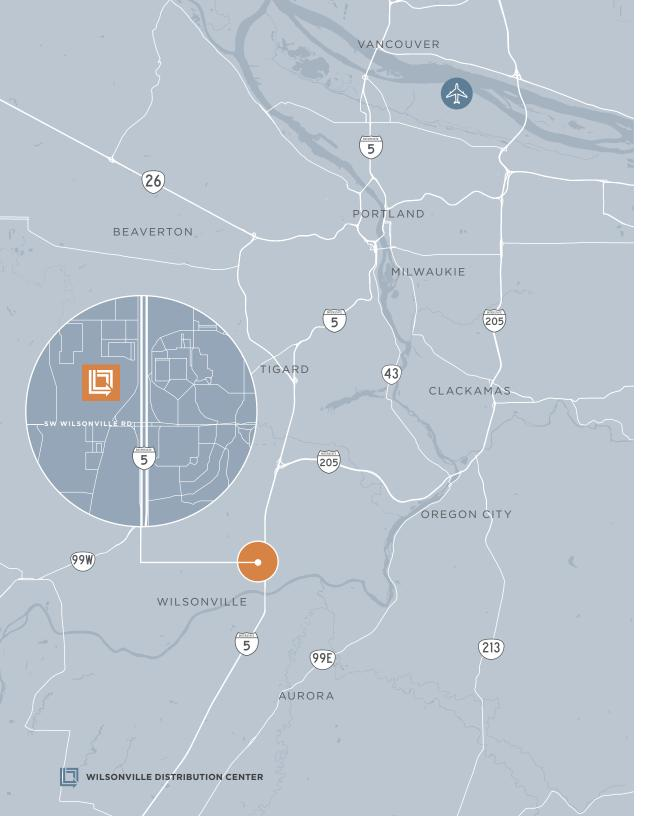
### **SITE PLAN**



#### **Property Summary**

PROPERTY NAME	Wilsonville Distribution Center Phase II
ADDRESS	29899 SW Boones Ferry Rd, Suite 100 Wilsonville, OR
ZONING	PDI (Planned Development Industrial)
TOTAL RSF	77,000 SF
OFFICE SF	1,800 SF
SPACE LAYOUT	Cross loaded building design with dock and grade doors on both sides of building
COLUMN SPACING	50' x 50' typical with some bays larger at 62.5'
LOADING	28 dock high doors and 2 grade level doors
CONSTRUCTION	Concrete tilt-up
CLEAR HEIGHT	26'
SPRINKLERS	ESFR sprinkler system
RENTAL RATE	Call for quote





## **SEAMLESSLY CONNECTED**

Directly adjacent to Interstate 5, Wilsonville Distribution Center is in the heart of Oregon's distribution hub providing superior connectivity



20 minutes

TO DOWNTOWN PORTLAND



3hrs 30min

TO SEATTLE



9 hours

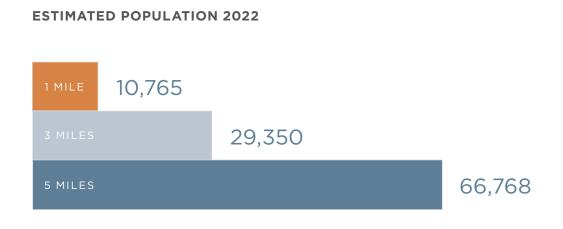
TO SACRAMENTO

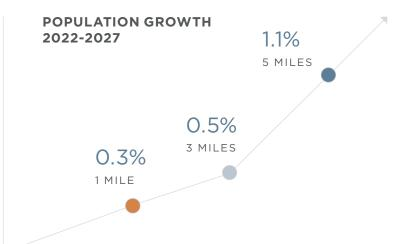


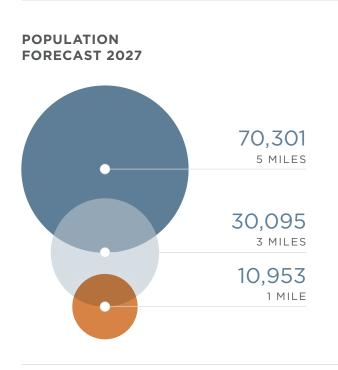
9hrs 50min

TO SAN FRANCISCO

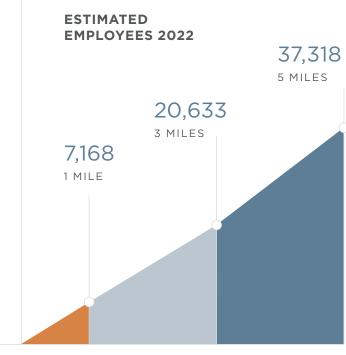
### **LABOR STATISTICS**













# WILSONVILLE DISTRIBUTION CENTER

29899 SW BOONES FERRY RD, WILSONVILLE, OR

WILSONVILLEDC.COM

FOR LEASING INFORMATION, CONTACT

STEVEN KLEIN

503.221.2260

steven.klein@kidder.com

PETER STALICK

503.221.2272

peter.stalick@kidder.com

KIDDER.COM

OWNED BY

**LBA**Logistics



This information supplied herein is from sources we deem reliable. It is provided without any representation, warranty, or guarantee, expressed or implied as to its accuracy. Prospective Buyer or Tenant should conduct an independent investigation and verification of all matters deemed to be material, including, but not limited to, statements of income and expenses. Consult your attorney, accountant, or other professional advisor.